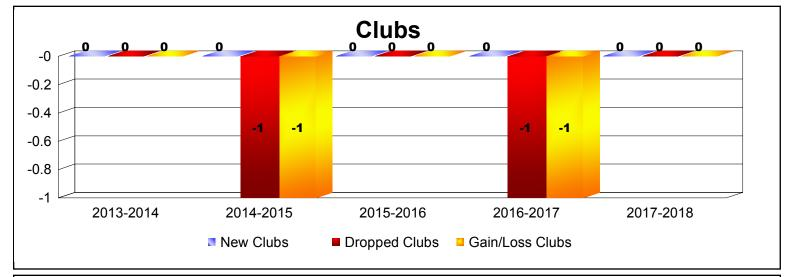
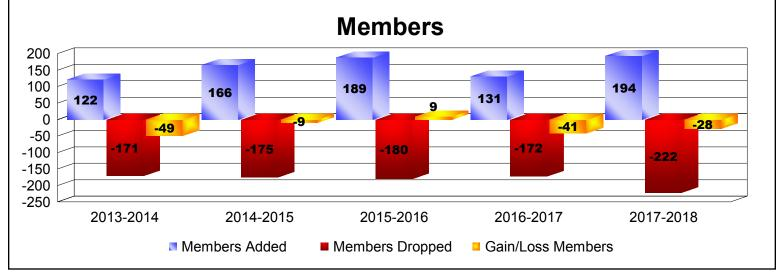
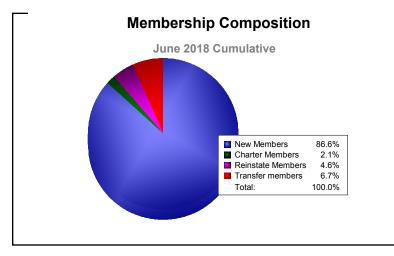
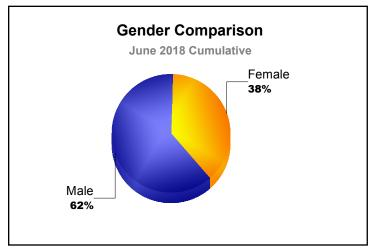
District A 3 As of June 2018 Cumulative

Year	New Clubs	Dropped Clubs	Gain/ Loss Clubs	New Members	Charter Members	Reinstate Members	Transfer Members	Total Member Added	Total Members Dropped	Gain/ Loss Members
2013-2014	0	0	0	96	0	5	21	122	-171	-49
2014-2015	0	-1	-1	133	0	12	21	166	-175	-9
2015-2016	0	0	0	153	2	8	26	189	-180	9
2016-2017	0	-1	-1	105	1	9	16	131	-172	-41
2017-2018	0	0	0	168	4	9	13	194	-222	-28
Average	0	0	0	131	1	9	19	160	-184	-24









MBR0065 Page 1 of 1 8/27/2018 9:21:36AM